
5.25 **VISUALISATION 05**

Aerial view from east of the site





INTRODUCTION **THE BRIEF SITE ANALYSIS CONSTRAINTS DESIGN APPROACH**

CONSULTANTS

ACCESSIBILITY

CRIME REDUCTION

5.26 LAYOUTS

Gensler × BUCKLEY GRAY YEOMAN

GROUND FLOOR 5.27

Office Lobby and Arrival Sequence

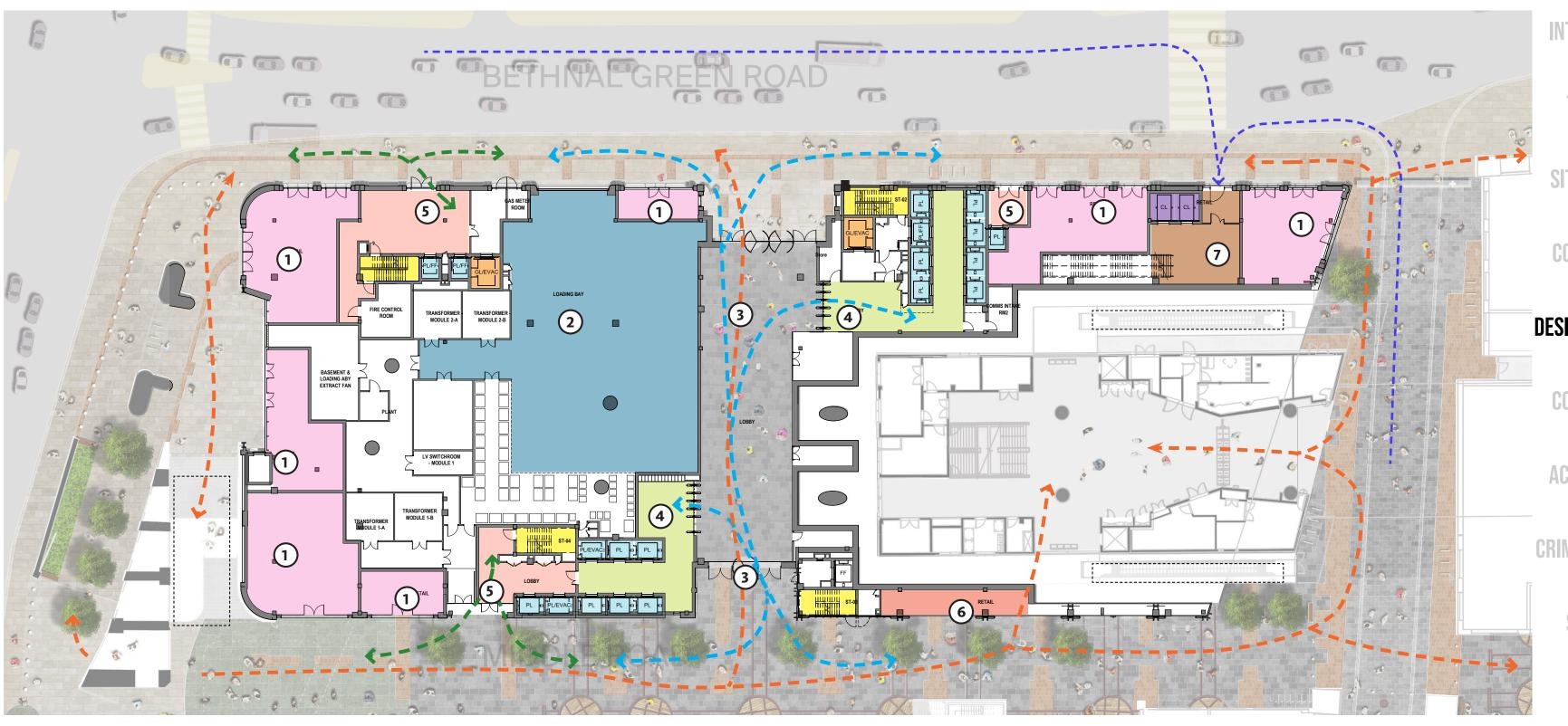
The two main lobbies are connected by an engaging thoroughfare that forms a public connection between Bethnal Green Road and Middle Road.

Smaller lobbies to levels 2-4 are separated from the main lobby and can be accessed directly from Middle Road and Bethnal Green Road.

Ground floor retail

Active frontage has been maximised despite the large amount of plant and back of house space required on this level. Ground floor is crafted with various retail spaces of unique character that form an engaging and welcoming retail experience.

Different building users are provided with different entrance experiences promoting an active frontage around the whole building.





← Incubator Users

- Office Users
- ← Public Access
 - Cycle Store Access

INTRODUCTION **THE BRIEF SITE ANALYSIS CONSTRAINTS DESIGN APPROACH**

CONSULTANTS

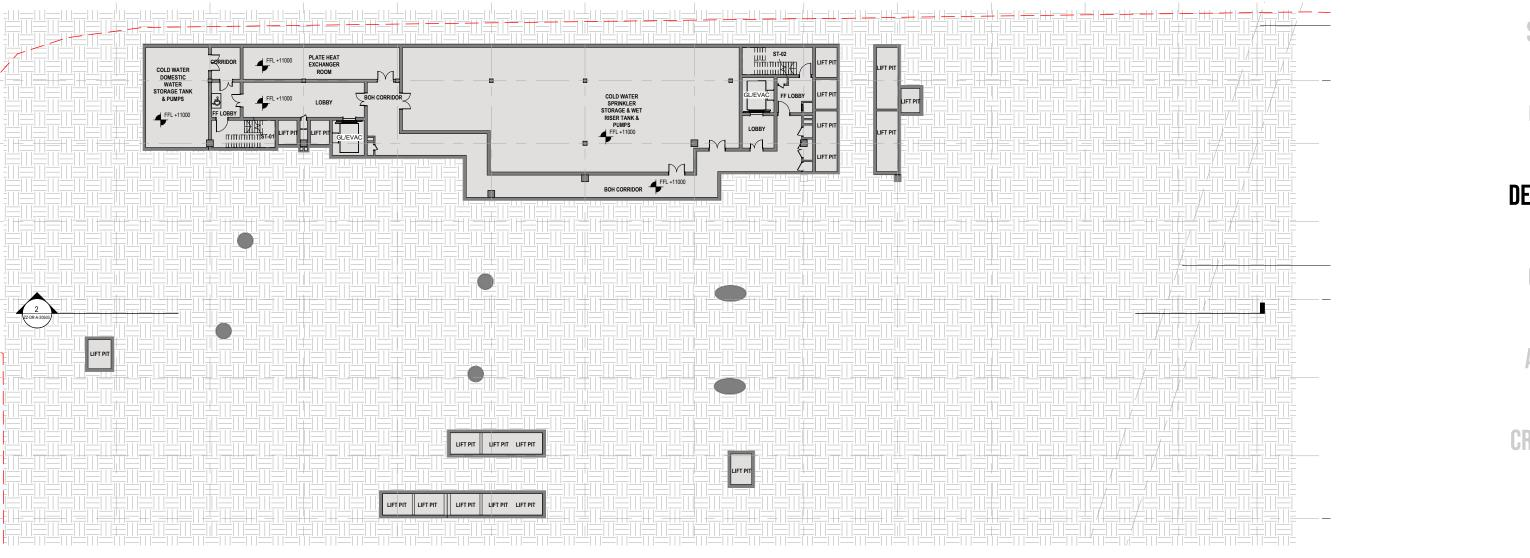
ACCESSIBILITY

CRIME REDUCTION

5.28 BASEMENT

Basement level

Basement construction is minimised to comply with the maximum parameter and TFL structural guidelines, and to minimise embodied carbon. On this level are tanks and other plant, with a goods corridor to serve the goods lift in the northeastern core.



BETHNAL GREEN ROAD

MIDDLE ROAD

ACCESSIBILITY

CRIME REDUCTION

SUMMARY

Gensler × BUCKLEY GRAY YEOMAN

INTRODUCTION **THE BRIEF SITE ANALYSIS CONSTRAINTS DESIGN APPROACH**

CONSULTANTS

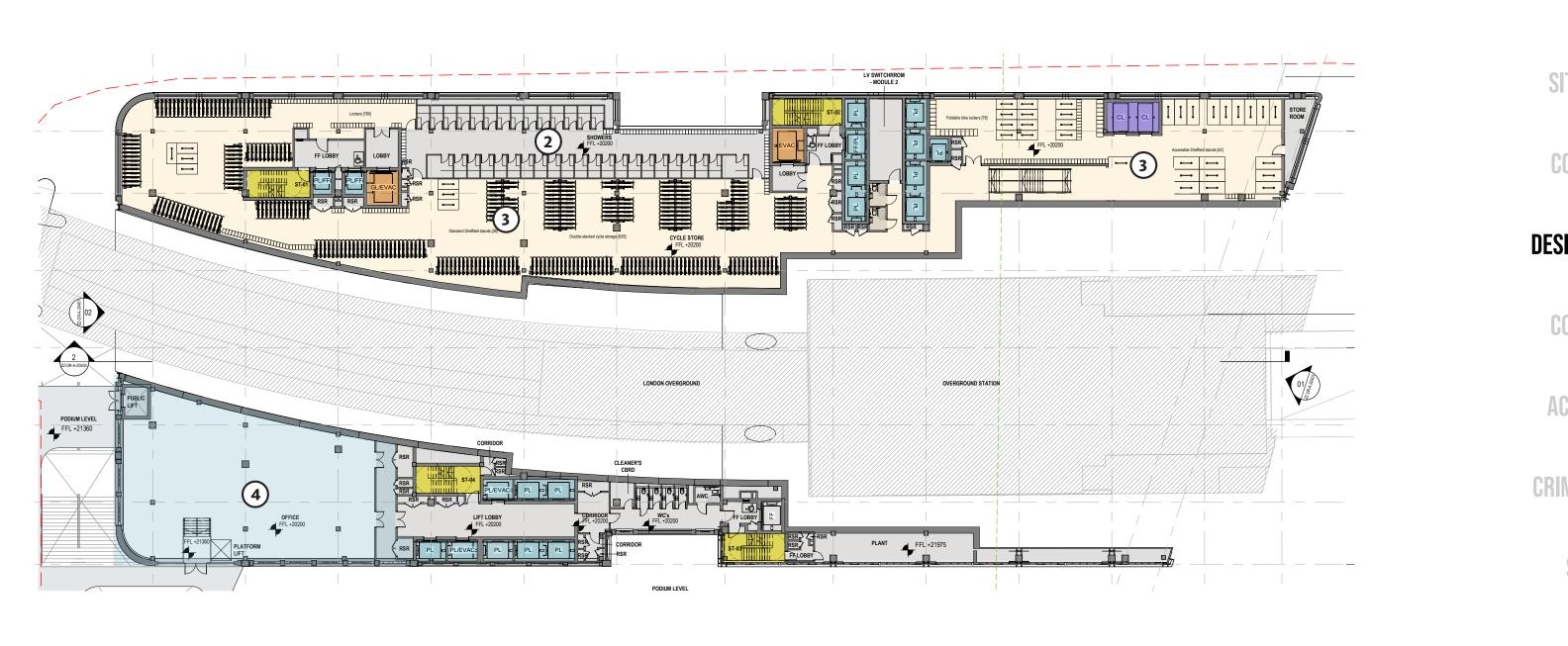
5.29 LEVEL 01 - END OF TRIP

End Of Trip

The cycle park is accessed from Bethnal Green Road via two cycle lifts and a dedicated stair that extends from ground to first floor. The proposed layout meets London Plan Cycling Requirements in terms of overall number of spaces and the mix of types of parking. At ground floor there are foldable bike lockers are at Ground Level near the lobby.

Incubator Offices

Incubator offices are accessed from a dedicated reception space from Middle Road.



- Cycle Parking lobby at ground floor (1)
- 2 Shower and Changing Area
- 3 Cycle Parking
- (4) Incubator Office

BISHOPSGATE GOODSYARD PLOT 1 RMA



INTRODUCTION **THE BRIEF SITE ANALYSIS CONSTRAINTS DESIGN APPROACH**

CONSULTANTS

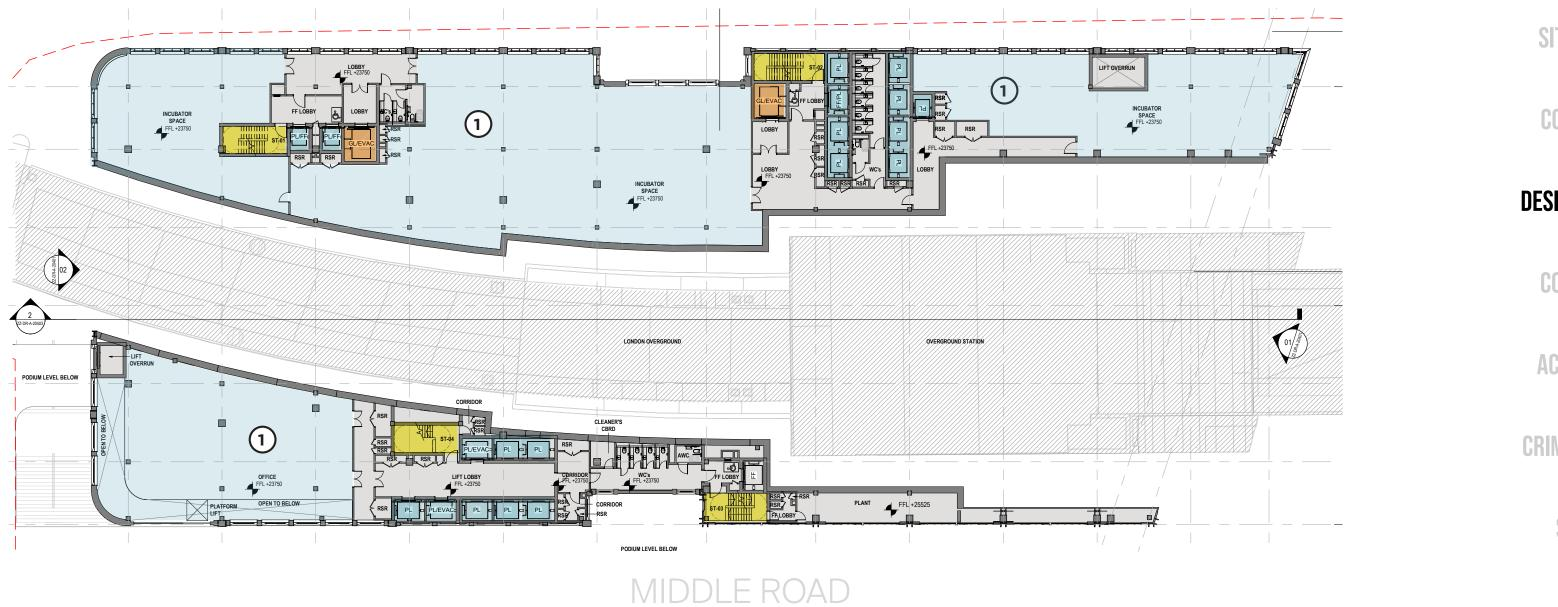
ACCESSIBILITY

CRIME REDUCTION

5.30 LEVELS 02 - 03 - INCUBATOR SPACES

'Incubator' spaces

The lower levels of the building accommodate smaller, single aspect office floorspace which includes the affordable workplace provision. These 'incubator' spaces have independent access from the upper levels.





BETHNAL GREEN ROAD





Gensler × BUCKLEY GRAY YEOMAN

INTRODUCTION **THE BRIEF SITE ANALYSIS CONSTRAINTS DESIGN APPROACH**

CONSULTANTS

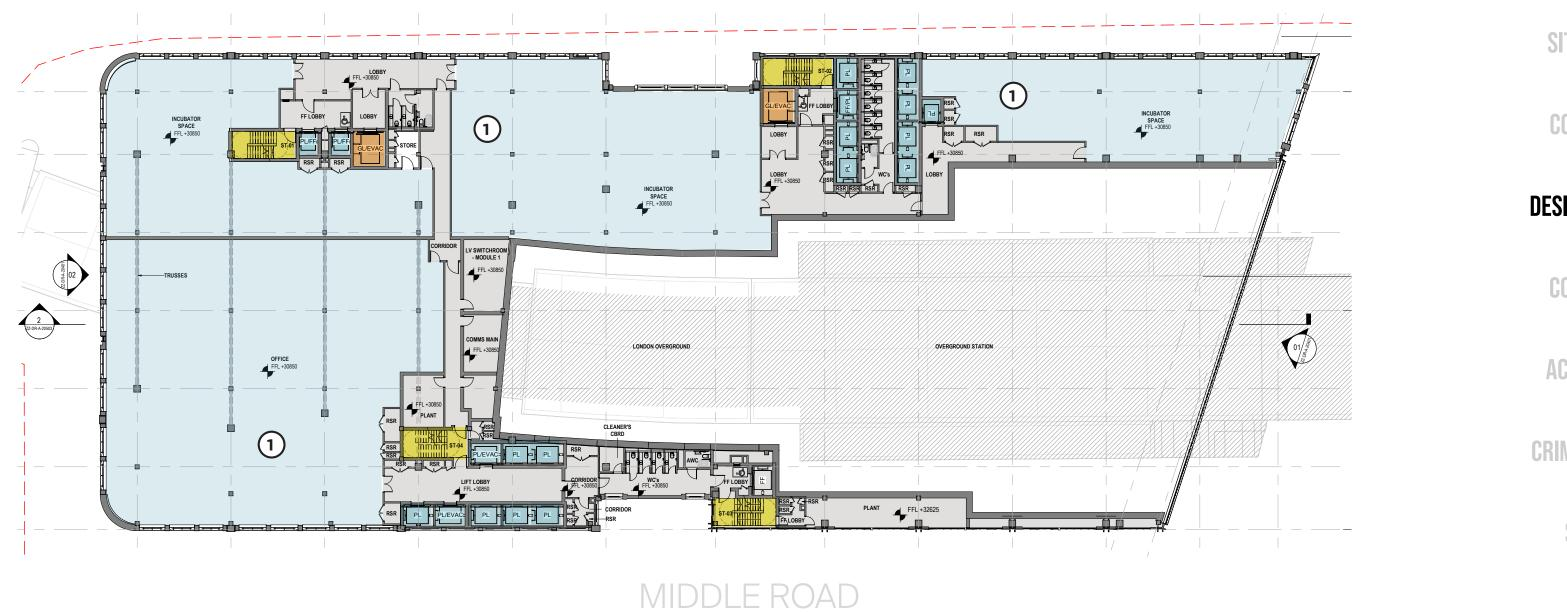
ACCESSIBILITY

CRIME REDUCTION

5.31 **LEVEL 04 - INCUBATOR SPACES**

'Incubator' spaces

The lower levels of the building accommodate smaller, single aspect office floorspace which includes the affordable workplace provision. These 'incubator' spaces have independent access from the upper levels.







BETHNAL GREEN ROAD



Gensler × BUCKLEY GRAY YEOMAN

INTRODUCTION THE BRIEF SITE ANALYSIS CONSTRAINTS DESIGN APPROACH

CONSULTANTS

ACCESSIBILITY

CRIME REDUCTION